CMMR1F-02 CMMR1F-06 CMMR1F-04 CMMR1F-08

SURFACE MOUNT FAST RECOVERY SILICON RECTIFIER 1 AMP, 200 THRU 800 VOLTS



• Device is Halogen Free by design



www.centralsemi.com

DESCRIPTION:

The CENTRAL SEMICONDUCTOR CMMR1F series are high quality 1.0 amp surface mount silicon rectifiers, well constructed, highly reliable components designed for use in all types of commercial, industrial, entertainment, computer, and automotive applications.

MARKING CODE: SEE MARKING CODE TABLE ON FOLLOWING PAGE

FEATURES:


- High reverse voltage capability
- Low leakage current
- Low reverse recovery times
- Low package profile (1.08mm MAX)

MAXIMUM RATINGS: (T _A =25°C unless otherwise noted)		CMMR1F				
	SYMBOL	<u>-02</u>	<u>-04</u>	<u>-06</u>	<u>-08</u>	UNITS
Peak Repetitive Reverse Voltage	V_{RRM}	200	400	600	800	V
DC Blocking Voltage	V_{R}	200	400	600	800	V
RMS Reverse Voltage	V _{R(RMS)}	140	280	420	560	V
Average Forward Current (T _L =110°C)	Ìο		1	.0		Α
Peak Forward Surge Current (8.3ms)	IFSM		3	80		Α
Operating and Storage Junction Temperature	T _J , T _{stg}		-65 to	+150		°C
Thermal Resistance	Θ.Π	и 30			°C/W	

ELECTRICAL CHARACTERISTICS: (T_A=25°C unless otherwise noted)

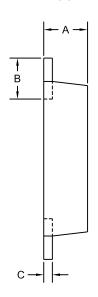
SYMBOL	TEST CONDITIONS	TYP	MAX	UNITS
I_{R}	V _R =Rated V _{RRM}		1.0	μΑ
I_{R}	V _R =Rated V _{RRM} , T _A =125°C		50	μΑ
V_{F}	I _F =1.0A		1.3	V
CJ	V _R =4.0V, f=1.0MHz	9.0		pF
t _{rr}	I _F =0.5A, I _R =1.0A, I _{rr} =0.25A (CMMR1F-02, 04)		150	ns
t _{rr}	I _F =0.5A, I _R =1.0A, I _{rr} =0.25A (CMMR1F-06)		250	ns
t _{rr}	I _F =0.5A, I _R =1.0A, I _{rr} =0.25A (CMMR1F-08)		500	ns

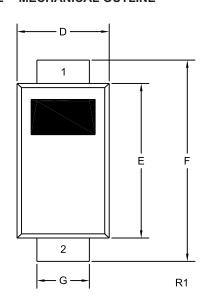
CMMR1F-02 CMMR1F-06 CMMR1F-04 CMMR1F-08





SOD-123F CASE - MECHANICAL OUTLINE





DEVICE	MARKING CODE		
CMMR1F-02	CF02F		
CMMR1F-04	CF04F		
CMMR1F-06	CF06F		
CMMR1F-08	CF08F		

DIMENSIONS					
	INCHES		MILLIMETERS		
SYMBOL	MIN	MAX	MIN	MAX	
Α	0.035	0.043	0.88	1.08	
В	0.020	0.031	0.50	0.80	
С	0.004	0.008	0.10	0.20	
D	0.065	0.077	1.65	1.95	
Е	0.104	0.116	2.65	2.95	
F	0.140	0.156	3.55	3.95	
G	0.030	0.041	0.75	1.05	

SOD-123F (REV:R1)

LEAD CODE:

- 1) Cathode
- 2) Anode

R3 (19-March 2012)

OUTSTANDING SUPPORT AND SUPERIOR SERVICES



PRODUCT SUPPORT

Central's operations team provides the highest level of support to insure product is delivered on-time.

- Supply management (Customer portals)
- · Inventory bonding
- · Consolidated shipping options

- · Custom bar coding for shipments
- · Custom product packing

DESIGNER SUPPORT/SERVICES

Central's applications engineering team is ready to discuss your design challenges. Just ask.

- Free quick ship samples (2nd day air)
- Online technical data and parametric search
- SPICE models
- · Custom electrical curves
- Environmental regulation compliance
- · Customer specific screening
- · Up-screening capabilities

- · Special wafer diffusions
- · PbSn plating options
- Package details
- · Application notes
- · Application and design sample kits
- · Custom product and package development

CONTACT US

Corporate Headquarters & Customer Support Team

Central Semiconductor Corp. 145 Adams Avenue Hauppauge, NY 11788 USA Main Tel: (631) 435-1110

Main Fax: (631) 435-1824 Support Team Fax: (631) 435-3388

www.centralsemi.com

Worldwide Field Representatives: www.centralsemi.com/wwreps

Worldwide Distributors:

www.centralsemi.com/wwdistributors

For the latest version of Central Semiconductor's **LIMITATIONS AND DAMAGES DISCLAIMER**, which is part of Central's Standard Terms and Conditions of sale, visit: www.centralsemi.com/terms

www.centralsemi.com (000)